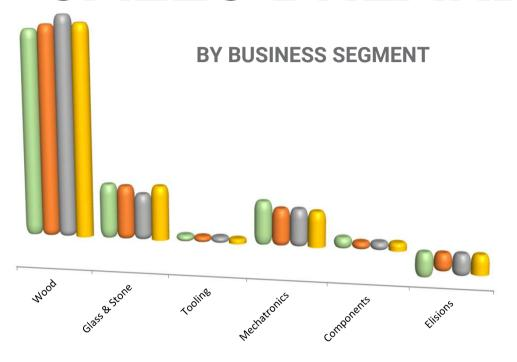
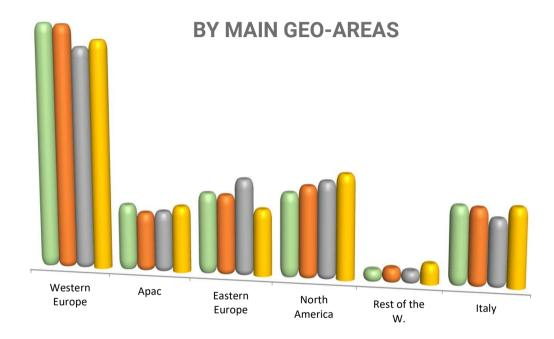


SALES BREAKDOWN





	Wood	Glass & Stone	Tooling	Mechatronic s	Components	Elisions
■ IQ 2021	70%	18%	2%	15%	4%	-8%
■ FY 2020	71.1%	17.9%	2.1%	12.4%	2.6%	-6.1%
■ IQ 2020	74.40%	15.4%	2.2%	12.5%	2.8%	-7.3%
ĭ FY 2019	71.8%	18.3%	1.8%	11.9%	2.8%	-6.7%

	Western Europe	Apac	Eastern Europe	North America	Rest of the W.	Italy
■ IQ 2021	50.1%	13.5%	16.6%	17.3%	2.5%	16.1%
■ FY 2020	49.9%	12.0%	16.3%	18.8%	3.0%	15.8%
■ IQ 2020	45.4%	12.4%	19.7%	19.9%	2.6%	13.8%
ĭ FY 2019	46.9%	13.6%	13.7%	21.5%	4.2%	16.2%

IQ 2021 RESULTS



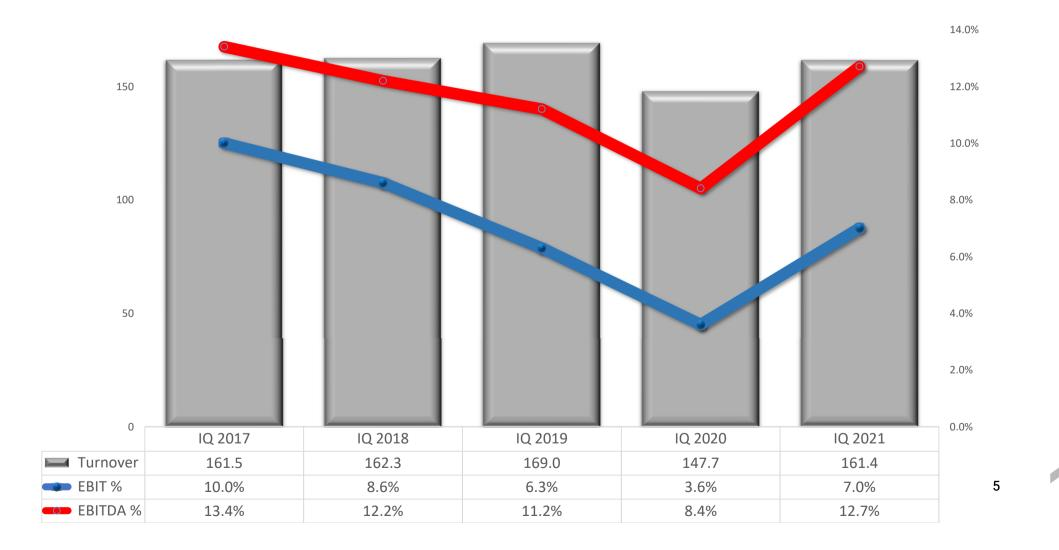
FIRST QUARTER RESULTS

շ 2021			
Consolidated Net Revenues	161.4		
EBITDA	20.5	12.7% on sales	
EBIT	11.3	7.0% on sales	
Net Profit	6.8	4.2% on sales	
Net Financial Position (without IFRS16 impacts)	82.1 (positive)		
Q 2020			
Q 2020			
Consolidated Net Revenues	147.7		
EBITDA	12.4	8.4% on sales	
EBIT	5.4	3.6% on sales	
Net Profit	2.1	1.4% on sales	
Net Financial Position (without IFRS16 impacts)	0.0		
0.2010			
Q 2019			
Consolidated Net Revenues	169.0		
EBITDA	18.9	11.2% on sales	
EBIT	10.7	6.3% on sales	
Net Profit	5.6	3.3% on sales	
Net Financial Position (without IFRS16 impacts)	9.9 (positive)		

FIRST QUARTER RESULTS

BIESSEGROUP

200

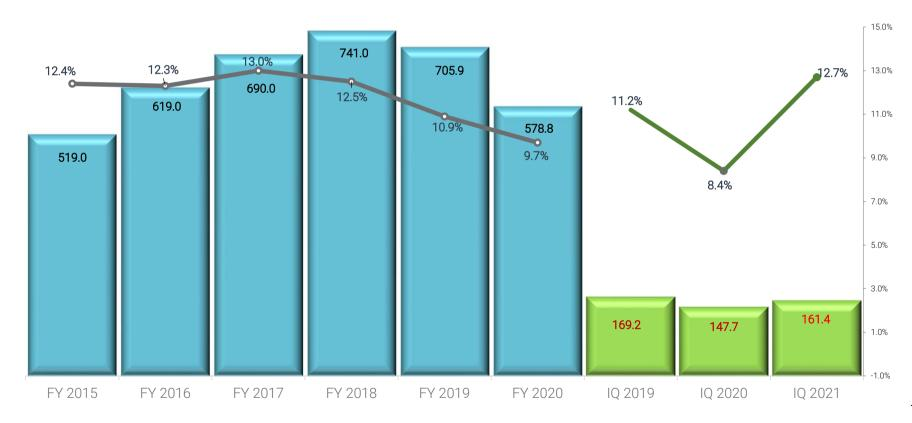


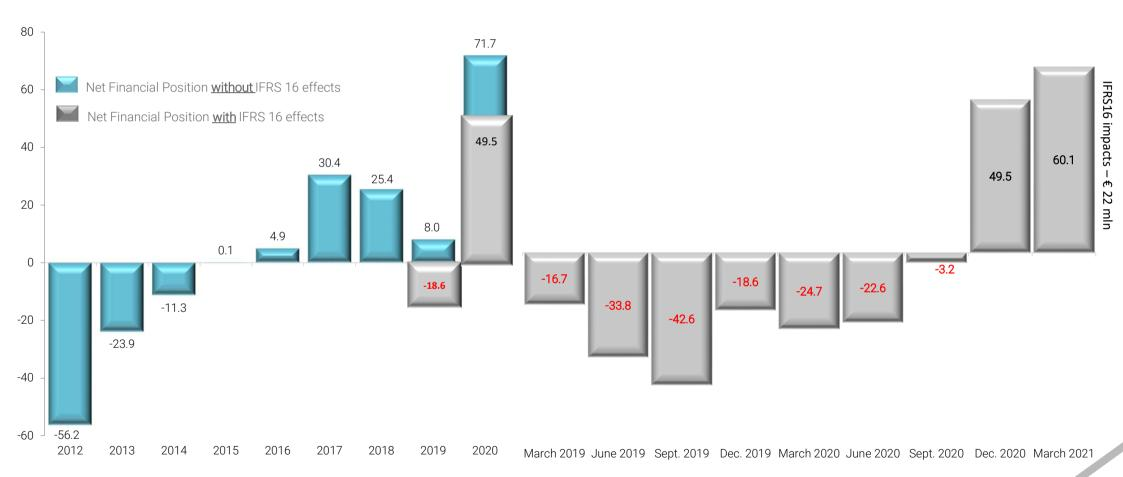
EXTRACT OF THE P&L

€/mln	FY2015	FY2016	FY2017	FY2018	FY2019	FY 2020	IQ 2019	IQ 2020	IQ 2021
Net sales year -1	519 +21.5%	619 +19.1%	690 +11.6%	741 +7.4%	705.9 -4.8%	578.8 -18.0%	169.0	147.7	161.4 +9.3%
Labour & Overhead	253	301	335	359	350	283.3	88.8	77.4	81.0
	48.7%	48.7%	48.6%	48.5%	49.6%	49.0%	52.5%	52.4%	50.2%
EBITDA	64	76	89	93	76.7	56.0	18.9	12.4	20.5
%	12.4%	12.3%	13.0%	12.5%	10.9%	9.7%	11.2%	8.4%	12.7%
EBIT	44	55	67	68	39.6	14.8	10.7	5.4	11.3
%	8.4%	8.9%	9.7%	9.1%	5.6%	2.6%	6.3%	3.6%	7.0%

BIESSEGROUP

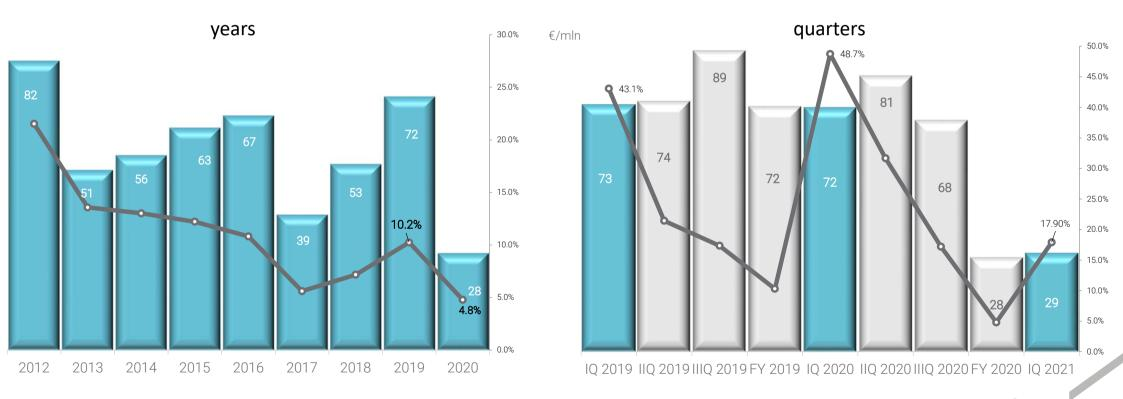
SALES & EBITDA MARGIN





BIESSEGROUP

OPERATIVE NET WORKING CAPITAL



ORDERS INTAKE BACKLOG



GROUP ORDERS INTAKE & BACKLOG

- □ IQ 2021 Group orders Intake +57.2% vs Mar 20 (+19.2% vs Mar 2019)
- □ IQ 2021 Group orders backlog +18.6% vs Dec 20 & +34.0% vs Mar 2020 (+13.4% vs Mar 2019)



machines only

STAFF DISTRIBUTION



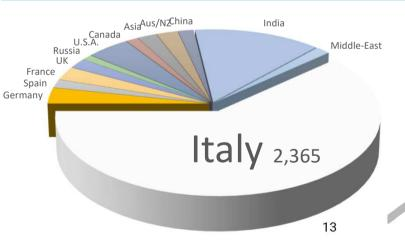
EMPLOYEES DISTRIBUTION

	FY 2012	FY 2013	FY 2014	FY 2015	FY 2016	FY 2017	FY 2018	FY 2019	FY 2020	IQ 2021
ITALY % of total people	1,646 59%	1,547 57%	1,605 56%	1,780 56%	2,009 70%	2,176 57%	2,483 59%	2,418 62%	2,383 63%	2,365 62%
OUTSIDE ITALY % of total people	1,136 41%	1,148 43%	1,276 44%	1,396 44%	1,609 44%	1,670 43%	1,744 41%	1,509 38%	1,380 36%	1,471 38%
TOTAL	2,782	2,695	2,881	3,176	3,618	3,846	4,227	3,927	3763	3,835

interim people at the end of March 2021: 331

total 4,166

	FY2020	IQ 2021	
Production	1,324	1,408	6.34%
Service & After Sales	962	973	1.14%
R&D	478	470	-1.67%
Sales & Marketing	637	651	2.20%
G&A	362	333	-8.01%
ITALY	2,383	2,365	-0.76%
OUTSIDE ITALY	1,380	1,470	6.52%
TOTAL	3,763	3,835	1.91%



EMPLOYEES DISTRIBUTION

BIESSEGROUP

(without interim people)

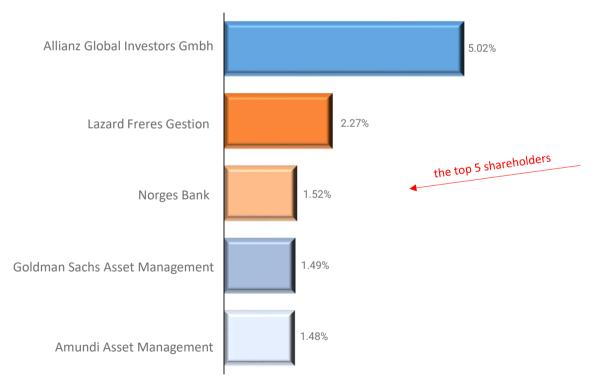
	FY 2012	FY 2013	FY 2014	FY 2015	FY 2016	FY 2017	FY 2018	FY 2019	FY 2020	IQ 2021
Production % of total people	1,264 45%	1,175 44%	1,201 42%	1,335 42%	1,482 41%	1,494 39%	1,621 38%	1,386 35%	1,324 35%	1,408 37%
Service & After sale % of total people	574 21%	613 22%	628 22%	690 22%	803 22%	894 23%	1,001 24%	992 25%	962 26%	973 25%
R&D % of total people	338 12%	321 12%	361 13%	383 13%	436 12%	479 12,5%	501 12%	482 12%	478 13%	470 12%
Sales & Marketing % of total people	364 13%	351 13%	439 15%	495 15%	587 16%	641 17%	715 17%	685 17%	637 17%	651 17%
G&A % of total people	242 9%	235 9%	252 9%	273 9%	310 8,5%	338 8,8%	389 9%	382 10%	362 10%	333 9%
ITALY % of total people	1,646 59%	1,547 57%	1,605 56%	1,780 56%	2,009 56%	2,176 56%	2,483 59%	2,418 62%	2,383 63%	2,365 62%
OUTSIDE ITALY % of total people	1,136 41%	1,148 43%	1,276 44%	1,396 44%	1,609 44%	1,670 44%	1,744 41%	1,509 38%	1,380 37%	1, 470 38%
TOTAL	2,782	2,695	2,881	3,176	3,618	3,846	4,227	3,927	3,763	3,835

SHAREHOLDERS

(breakdown)

Board of Directors

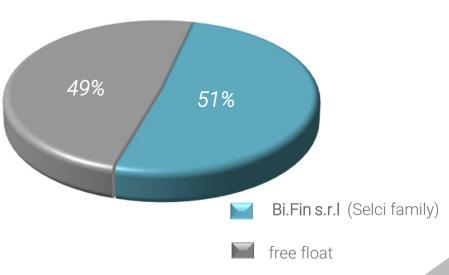
SHAREHOLDERS BREAKDOWN BY OWNERSHIP & B.o.D.



BIESSEGROUP

Biesse B.o.D.:

- ☐ Giancarlo Selci (Founder President)
- ☐ Roberto Selci (C.E.O.)
- ☐ Massimo Potenza (co C.E.O.)
- ☐ Alessandra Baronciani
- Rossella Schiavini
- ☐ Federica Ricceri
- □ Ferruccio Borsani



source: Reuters

DISCLAIMER

- This presentation has been prepared independently by Biesse S.p.A. and can be used only during meetings with investors and financial analysts. It's solely for information purposes and it may contain statements regarding future financial performances and Company's expectations
- ∠ Any forward looking statements are not guarantees of future performances and is related only of the date of this document. They are based on the Group's current state of knowledge, future expectations and projections about the future events. By their nature they are subject to inherent risks and uncertainties.
- ✓ Further information concerning the Group results, including factors that could materially affect the Company itself (i.e. IFRS) will be included and detailed in the Financial Statement of the Group.
- ▼ For further details on the Biesse S.p.A. reference should be made to publicly available information. including the Quarterly Reports, the Half Annual Report, the Annual Reports and the Three Years Business Plan.
- ✓ Any reference to past performance of the Biesse S.p.A. shall not be taken as an indication of future performance.
- This document does not constitute an offer or invitation to purchase or subscribe for any shares and no part of it shall form the basis of or be relied upon in connection with any contract or commitment whatsoever.
- ✓ No action should be taken or omitted based on the information contained in this Document. Biesse accepts no liability for the results of any action taken on the basis of the information contained in this Document.
- ▼ The User is not granted any license or right of use and therefore is not allowed to record such content in whole or in part- on any type of media, reproduce, copy, publish and use them for any purpose without prior written permission.

biessegroup.com

Alberto Amurri Investor Relator Manager 0039 - 0721439107 0039 - 3351219556